INVESTOR PRESENTATION

March 2025





Forward Looking Statements and Non-GAAP Financial Measures




All financial references are expressed in C\$ unless otherwise noted.

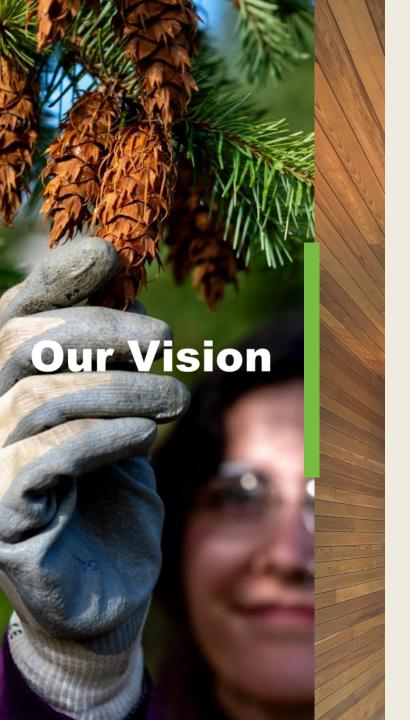
This presentation contains statements and estimates that may constitute forward-looking statements under applicable securities laws. Readers are cautioned against placing undue reliance on forward-looking statements. All statements herein, other than statements of historical fact, may be forward-looking statements and can be identified by the use of words such as "will", "estimate", "commit", "anticipate", "expect", "should", "could", "continue", "may", "pursue", "explore" and similar references to future periods.

Forward-looking statements in this presentation include, but are not limited to, statements relating to our current intent, belief, projection or expectation with respect to: domestic and international market conditions, demand for wood products and value-added products; economic conditions; our acquisition, growth, marketing, product, wholesale, operational, production, capital allocation and investment plans and strategies; our expected operating results and future earnings stability; our competitive position and expectations regarding future competition; the expansion and acceleration of our higher-value product lines and manufacturing capabilities; financial and operational performance; fibre availability and recovery; productivity and costs; divesting non-core asses; advancing First Nations partnerships, integrated resource management plans and forest landscape plans in B.C.; legal and regulatory developments; the Company's ability to diversify and grow its business through its strategic acquisitions; opportunities relating to carbon management and carbon credits; softwood lumber duties; and the expected completion times, budgets, results and returns of the Company's capital projects.

Although such statements reflect management's current reasonable beliefs, expectations and assumptions regarding the future of our business, future plans and strategies, projections, anticipated events and trends, the economy and other future conditions, there can be no assurance that forward-looking statements are accurate, and actual results and performance may materially vary. Many factors could cause our actual results or performance to be materially different including: changes in economic and financial conditions, changes in demand for forest products and valueadded wood products, changes in competition and selling prices, international trade disputes, changes in foreign currency exchange rates and interest rates, labour disputes and disruptions, natural disasters, changing relations with First Nations groups, the availability of fibre and allowable annual cut, developments and changes in laws and regulations affecting the Company or the forestry industry or changes to the implementation of such laws and regulations by governmental authorities, changes in the price of key materials for our products, changes in business opportunities, changes occurring in the counterparties whom we do business with, existence of a public health crisis (including future developments in the COVID-19 pandemic) and other factors discussed in the Company's Management's Discussion & Analysis for the three months and year ended December 31, 2024 (the "MD&A"), which is available on our website at www.westernforest.com. The foregoing list is not exhaustive, as other factors could adversely affect our actual results and performance. Forward-looking statements are based only on information currently available to us and refer only as of the date hereof. Except as required by law, we undertake no obligation to update forward-looking statements.

During the course of this presentation, certain non-GAAP financial information will be presented. Definitions and reconciliation of terms can be found in the MD&A for Western Forest Products Inc. (the "Company").





Our sustainable future, built with renewable products



Build a Better World:

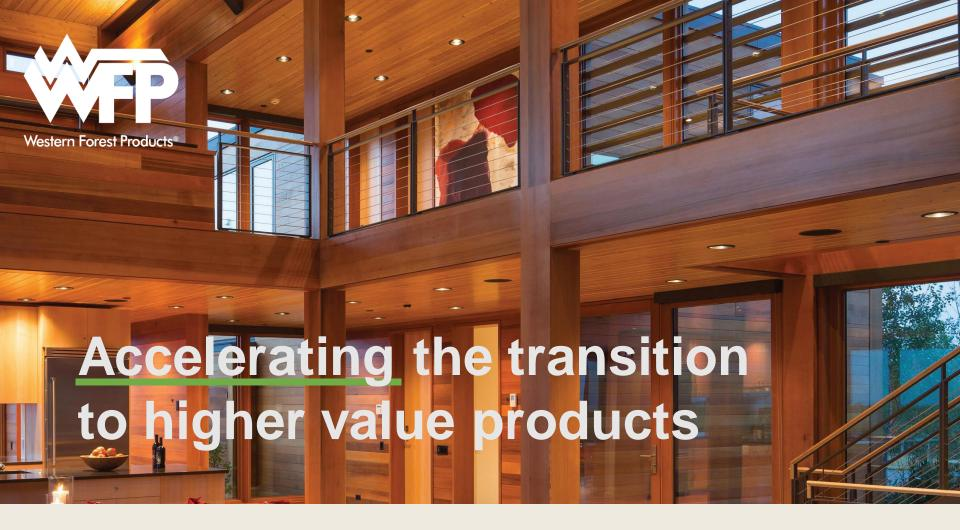
We invest in safety, people, stewardship and community

Be Entrepreneurial:

We generate human, ecological and customer value

Lead by Example:

We grow and adapt, operate with integrity, and are accountable for our actions



At Western Forest Products, we are accelerating the expansion of our higher-value product lines, making strategic investment decisions and leveraging a local skilled workforce to make the most of the unique and valuable forest resource we have the privilege of stewarding

Strategic Considerations



Global demand for wood products will continue to grow, especially value-added products



Western has a unique fibre advantage: diverse and high-quality species



Focusing on higher value products over the long term will require targeted investment in our manufacturing, planing and drying



Though operationally complex and high-cost jurisdictions, the coastal forests where Western operates are healthy and growing



Advancing reconciliation through collaboration and joint partnerships with First Nations is a core part of our business



Fibre profile in coastal forests is shifting from larger logs to smaller second growth logs

Our five-year vision is to modernize our primary manufacturing foundation and accelerate a shift to a higher value product mix.

- Increase kiln drying capacity to ensure that our products meet internal value-added needs and customer expectations, and provide flexibility to respond to shifting market demands
- Modernize and reposition our primary manufacturing facilities to align better with our long-term wood supply
- Expand our remanufacturing capacity to improve fibre utilization and add value to lower grades that attracts mutually beneficial partnerships to grow domestic demand

- Expand through acquisition and internal growth, including leveraging our specialty glulam business
- Continue to invest in people to bring our vision to life with the skillsets to operate primary and secondary facilities and create and sustain global markets for our value-added products

Strategic Priorities



Accelerating the Transition to Higher Value Products



People and Partnerships



Stewardship



Business Excellence

Strategic Priorities



Accelerating the Transition to Higher Value Products

- Increase kiln drying and planing capacity by employing new technologies and increasing flexibility to respond to shifting market demands
- Modernize and reposition our primary manufacturing facilities to align better with our long-term fibre supply and customer demands
- Expand our remanufacturing capabilities to improve fibre utilization and support higher value product manufacturing
- Expand through acquisition and organic growth, including leveraging our specialty glulam business



People and Partnerships

- Be an employer of choice with a commitment to a safe and healthful environment
- Advance mutually beneficial relationships and partnerships with First Nations
- Develop enduring relationships with customers, communities, governments, and stakeholders



Stewardship

- Implement best practices, policies and standards related to Environmental, Social and Governance, and stewardship of the assets under our management
- Identify new revenue opportunities related to carbon management and carbon credits
- Explore alternatives for our wood residuals to increase fibre utilization



Business Excellence

- Focus on operational execution and excellence, with a mindset of continuous improvement
- Commitment to health, safety and environmental compliance
- Improving financial and operational performance through reducing costs, better fibre recovery, increased productivity and cost efficiency, more efficient utilization of assets (working capital, manufacturing and timberland assets) and divesting non-core assets

Western At A Glance

A Specialty Wood Products Company



Western At A Glance





Strong

Environmental, Social, & Governance ("ESG")
Practices and Policies



\$1.13 Billion

Average Annual Revenue Since 2015



\$109 Million

Average Annual EBITDA Since 2015



34%

Of Historical Sales to International Markets



780 Million

Board Feet of Annual Lumber Capacity at 6 Sawmills



Four

Remanufacturing Facilities, Two Glulam Facilities, One Distribution Centre



5.8 Million m³

Of Allowable Annual Cut From Our B.C. Timberlands



1,800+

Employees

Business Overview



- A leading cedar lumber, timbers and Japan square manufacturer in North America
- Offer a range of appearance, structural and industrial wood products
- Our products are used in various outdoor living, interior living, exterior appearance, structural and industrial applications
- Diverse species mix, offering cedar, hemlock, balsam and Douglas fir products
- Global customer base











Our Products' End Uses



Outdoor Living

Decking, Timbers, Fencing Products, Outdoor Structures







Exterior Appearance

Siding, Trim & Fascia, Soffits, Door & Window Products







Interior Living

Interior Paneling, Interior Mouldings, Architectural Millwork, Stair Components







Structural

Timbers, Framing, Japanese Housing, Engineered Products







Industrial

Lamstock, Packaging & Crating, Cross Arms, Mat Stock, Bridges, Docks & Rail Ties







Operating Footprint







5.8 Million

Cubic Metres In Allowable Annual Cut From Our Coastal B.C. Timberlands



780 Million

Board Feet of Annual Lumber Capacity at 6 Sawmills



Four

Remanufacturing Facilities,
One Distribution Centre,
Two Glulam Facilities



Flexible

Operating Platform
That Can Target a Variety
of Global Markets

See Appendix for detailed listing of sawmills and remanufacturing facilities

Financial Snapshot





\$1.13 Billion

Average Annual Revenue Since 2015⁽¹⁾



\$109 Million

Average Annual EBITDA Since 2015⁽¹⁾



\$77.6 Million

Net Debt on the Balance Sheet at the end of Q4/24



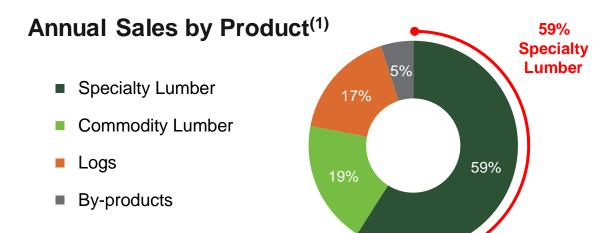
\$145 Million

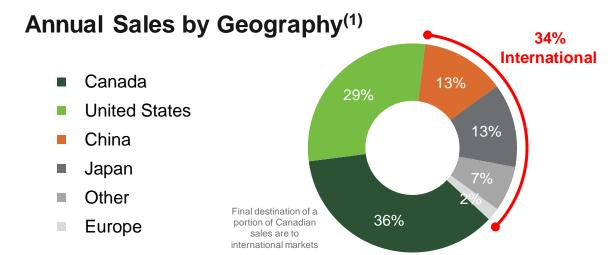
Available Liquidity at the end of Q4/24



\$143 Million

Market Capitalization(2)





⁽¹⁾ Annual average from 2015 to 2024, including strike impacted 2019 and 2020 (2) Based on closing share price of \$0.45 on February 28, 2025

Company Updates

Advancing Our Strategic Priorities



Recent Developments



- 2024 Results:
 - Adjusted EBITDA of \$8.9 million in 2024 (vs. negative \$29.9 million in 2023)
 - Near-term focus is maintaining a strong balance sheet
 - Ended Q4/24 with a net debt/book cap of 12% | net debt of \$77.6 million⁽¹⁾
 - Book value at the end of Q4/24 of \$1.76 per share
 - Anticipated 2025 Capex of between \$60 and \$65 million⁽²⁾
- Repositioned the balance sheet with \$76.4 million of gross proceeds from the Private
 Timberland and the Alberni Pacific Division non-core asset sales in February 2025
- Ratified new six-year collective agreement with the United Steelworkers Local 1-1937
- B.C. strategic capital investment to enable higher value products (see following slides)
 - New continuous kiln at Saltair facility commissioned in Q1/24
 - Two new continuous kilns planned for 2025
- Plan to have a shareholder vote on a share consolidation as part of our 2025 Annual General Meeting

Advancing Our Strategic Priorities To Lay A Strong Foundation For Growth

B.C. Strategic Capital Investments



- New continuous kiln at our Saltair facility commissioned in Q1/24
 - Approximate annual capacity of 70 million board feet
 - Strong performance since commissioning, with 99% operating uptime
- Plans for two new continuous kilns in B.C.
 - Estimated cost of \$35 million, with approximately \$30 million of expenditures in 2025
 - Each kiln will have a capacity of approximately
 70 million board feet
- At Duke Point commissioned new automated grading equipment and new slabber head
- Exploring opportunities in thermally modified hemlock



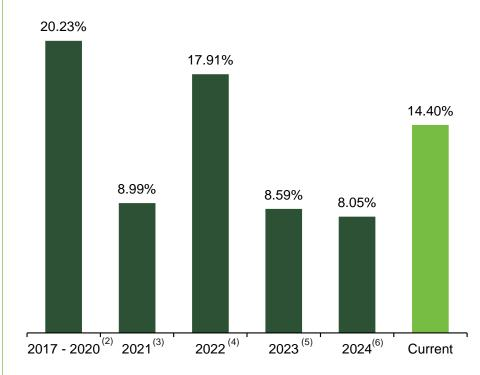
More information on our Saltair dry kiln is available here

Softwood Lumber Duties Update



- Administrative Review (AR) #5 completed in August 2024
 - New 'All-others' combined duties rate of 14.40%
- Western's duties on deposit of US\$184 million (C\$264 million)⁽¹⁾
 - C\$82.7 million included as a long-term receivable on Western's balance sheet⁽¹⁾
- Preliminary Antidumping Rates for AR #6 Released March 2025
 - All Others Antidumping rate increased to 20.07% from 7.66% (pending final review and not yet in effect)
 - Preliminary Countervailing rates not yet released

Combined Softwood Lumber Duties Rate (All Others Duty Rate %)



⁽¹⁾ As of December 31, 2024

⁽²⁾ Up to November 30, 2020

⁽³⁾ December 1, 2020 to November 30, 2021

⁽⁴⁾ December 1, 2021 to August 8, 2022

⁽⁵⁾ August 9, 2022 to July 31, 2023

⁽⁶⁾ August 1, 2023 to August 18, 2024

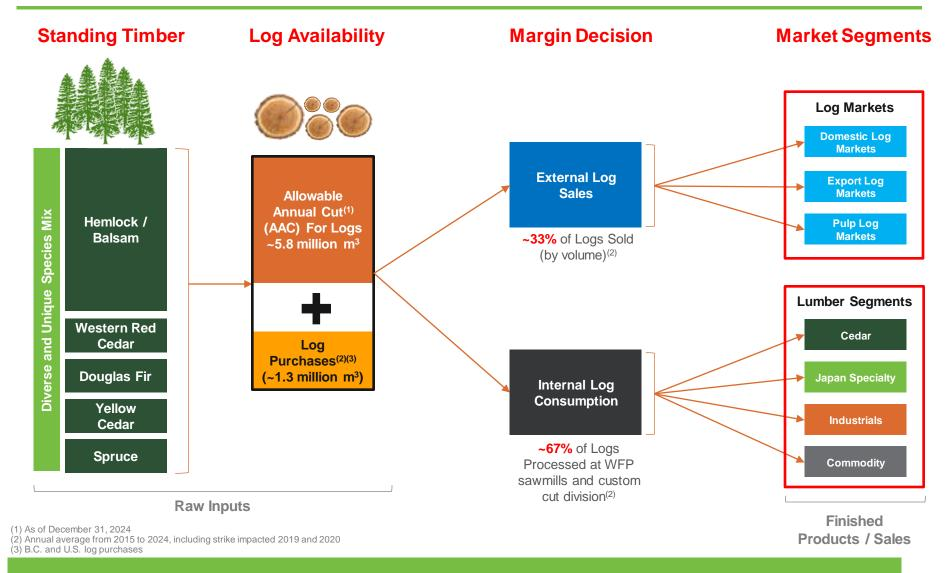
Appendix 1:

Supplemental Company Overview Materials



Margin Strategy / Fibre And Processing Flow Chart

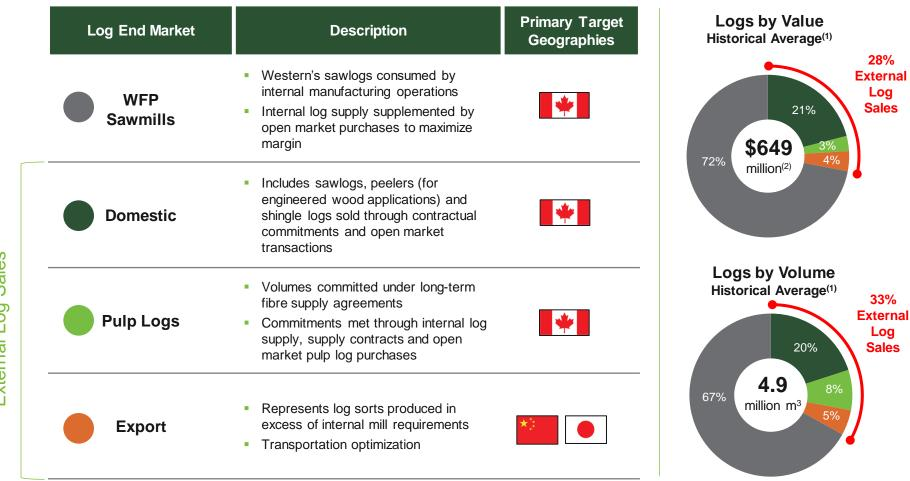




External Log Sales

Log Markets Determine Margin Decision





⁽¹⁾ Annual average from 2015 to 2024; based on total external log sales and internal log consumption, including purchased logs. Internal transfer values based on Vancouver Log Market prices

⁽²⁾ Net of freight and fee in lieu

Manufacturing And Sales



Log Supply Marketing Strategy Manufacturing Strategy

Sales Strategy

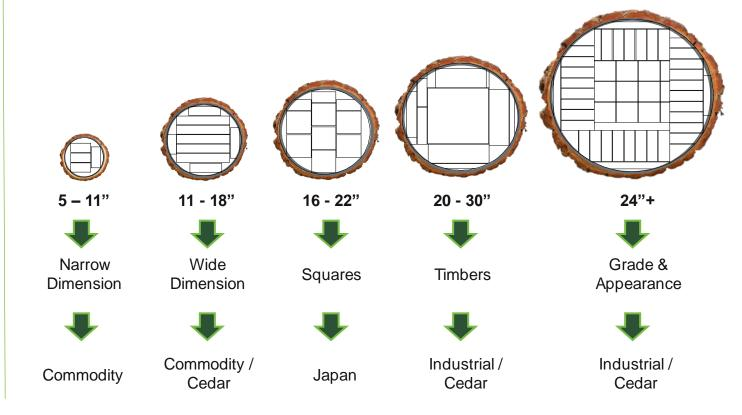
Log diameter and margin determines lumber products manufactured

Log Cutting Patterns

Log Dimension

Product Group

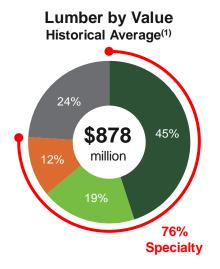
Lumber Product Type

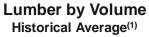


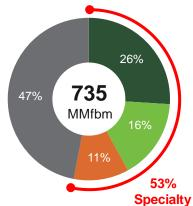
Diversified Lumber Product Offering



| Lumber Products | Description | Primary Target Geographies | | |
|--------------------|---|-------------------------------|--|--|
| Cedar | Consumer-orientated productsPremier softwood for external applicationsNaturally durable | Global Global | | |
| Japan Specialty | Specialized products for specific end usesRequires unique and rigorous quality standards | | | |
| Industrial | Specialty products and markets Focused on appearance grades, value-add products | Asia Europe | | |
| Commodity | Traditional dimension lumber and developing grades | *> | | |





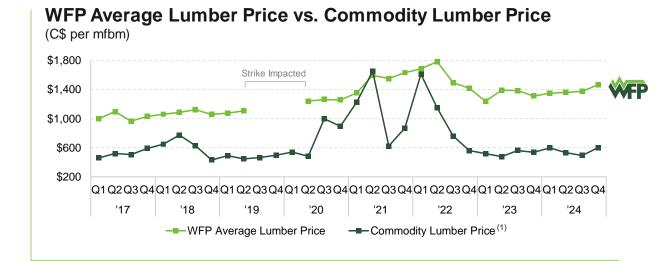


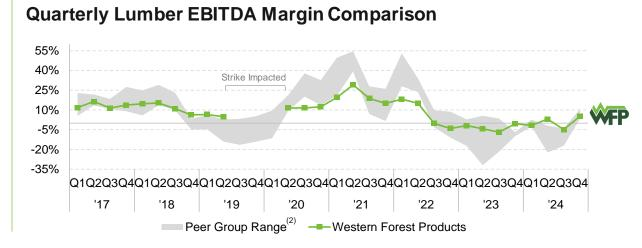
(1) Annual average from 2015 to 2024

Specialty Products Focus



- Approximately 76% of lumber revenue is generated from noncommodity products
- Typically a significant price premium to commodity lumber
- Product / market diversity and global exposure provide opportunities to maximize margin





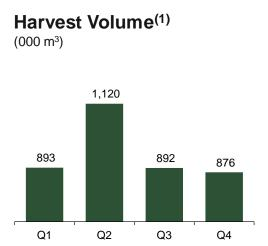
⁽¹⁾ KD Western SPF 2x4, #2&Btr; converted from US\$ to C\$

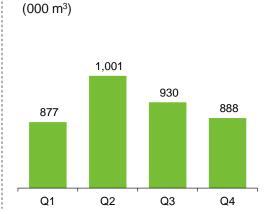
⁽²⁾ High and low EBITDA margin range of West Fraser and Canfor lumber segments and consolidated results of Interfor and Conifex; excludes duty recoveries

Seasonality Of The Business



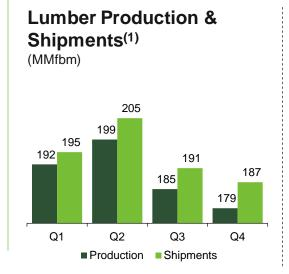
- Weather (snow pack, heat) and daylight can impact harvest volumes and costs
- Inventory levels can fluctuate through the year, impacting working capital
- Seasonal market demand can impact lumber production
- Typically higher lumber sales volumes in Q2 and Q3 when North American construction activity is at its peak

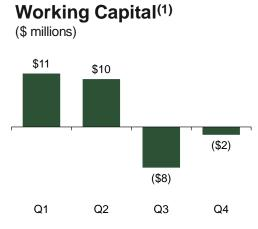




Increase (Decrease) in

Closing Log Inventory⁽¹⁾



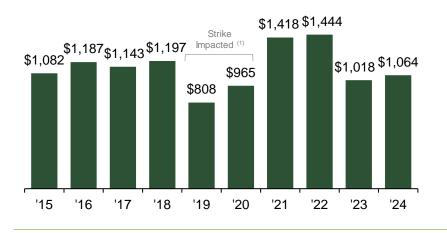


(1) Average of 2015 to 2024 excluding strike impacted Q3/19, Q4/19 and Q1/20

Western Forest Products: Historical Financial Snapshot – Annual



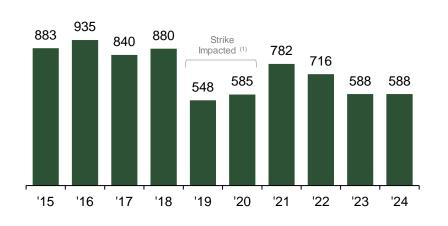
Revenue (\$ millions)



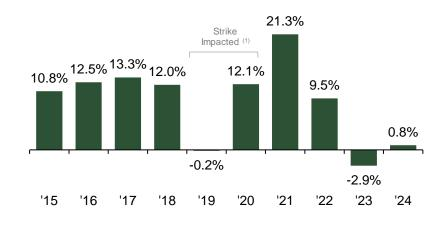
Adjusted EBITDA (\$ millions)



Lumber Shipments (MMfbm)



Adjusted EBITDA Margin %



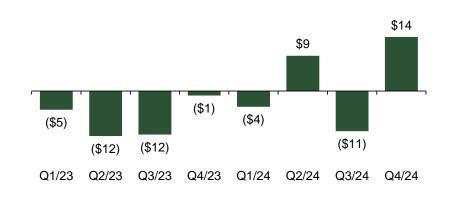
Western Forest Products: Historical Financial Snapshot – Last 8 Quarters



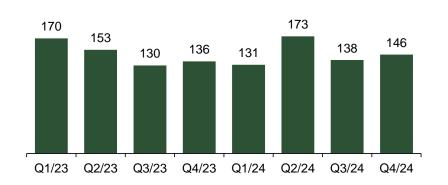
Revenue (\$ millions)



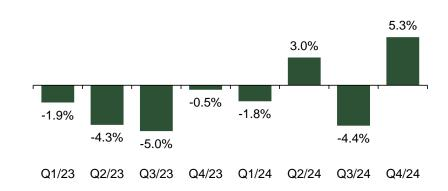
Adjusted EBITDA (\$ millions)



Lumber Shipments (MMfbm)



Adjusted EBITDA Margin %



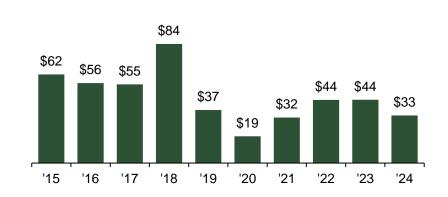
Western Forest Products: Historical Cash Flow, Capital Allocation And Debt



Cash Flow from Operations⁽¹⁾ (\$ millions)



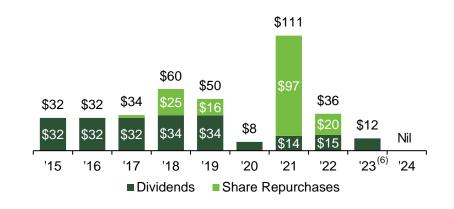
Capex⁽²⁾ (\$ millions)



Net Debt / (Cash) (\$ millions)



Dividends⁽⁴⁾ & Share Repurchases (\$ millions)



⁽¹⁾ After changes in non-cash working capital

⁽²⁾ Additions to property, plant and equipment; excludes acquisition capex

⁽³⁾ All of Western's timberlands and most of our B.C. based manufacturing divisions were impacted by a strike by the United Steel workers Local 1-1937 ("USW")

⁴⁾ The dividend was suspended in May 2020; on February 18, 2021, the company announced the reinstatement of a \$0.01 per share quarterly dividend in February 2021; on May 5, 2022, the company increased its quarterly dividend 25% to \$0.0125 per share

⁵⁾ As of December 31, 2024. Does not reflect proceeds from Private Timberland and Alberni Pacific Division asset sales, which closed in February 2025

⁵⁾ Dividend suspended effective November 7, 2023 in response to weaker lumber market conditions and corresponding financial results

Western Forest Products: Facilities



| Sawmills | | | | | | | | | | |
|------------------|-----------------------|-------------------------|------|------------|------|--------------------|---------------------|----------------|-----------------|-----|
| Sawmill Location | | Law Diamatan | | Production | | | 2024 Production Mix | | | |
| | Log Diameter Focus | Capacity ⁽¹⁾ | 2024 | 2023 | 2022 | WRC ⁽²⁾ | Hemlock | Douglas Fir | Yellow Cedar | |
| Ladysmith | Ladysmith, BC | Small | 90 | 75 | 67 | 80 | | 100% | | |
| Cowichan Bay | Duncan, BC | Medium | 140 | 74 | 71 | 95 | 58% | 31% | 1% | 10% |
| Saltair | Ladysmith, BC | Medium | 240 | 170 | 173 | 215 | | 78% | 22% | |
| Duke Point | Nanaimo, BC | Medium to Large | 160 | 86 | 88 | 93 | | 95% | 5% | |
| Chemainus | Chemainus, BC | Medium to Large | 70 | 50 | 55 | 59 | 78% | | 22% | |
| Columbia Vista | Vancouver, WA | Medium to Large | 80 | 53 | 54 | 57 | | | 100% | |
| Custom Cut | Multiple | Varies | n/a | 42 | 44 | 28 | 32% | 17% | 22% | 29% |
| Sawmill Total | | | 780 | 550 | 552 | 654 ⁽³⁾ | 18% | 56% | 23% | 3% |

| Remanufacturing, Distribution and Glulam | | | | |
|--|--|--|--|--|
| Canada United States | | | | |
| Value Added Division – Chemainus, BC | Arlington Distribution and Processing Centre – Arlington, WA | | | |
| Duke Point Planer – Nanaimo, BC | Columbia Vista Sawmill, Planer and Kilns – Vancouver, WA | | | |
| | Calvert Division (Glulam) – Vancouver, WA; Washougal, WA | | | |

⁽¹⁾ Based on two shifts and 249 operating days, except for Duke Point which is at three shifts

Western red cedar
 Includes production from Alberni Pacific division in 2022

Appendix 2:

Macroeconomic and Lumber Market Statistics



Repair And Remodelling Statistics



U.S. Repair & Remodelling Expenditures



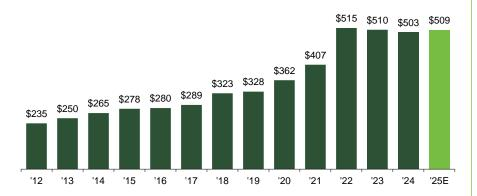
Source: Forest Economic Advisors (February 2025)

Remodelling Market Index



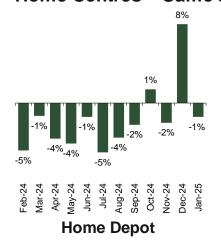
Source: National Association of Homebuilders; Future Market Indicators; based on a quarterly survey of NAHB remodeler members that provides insight on current market conditions as well as future indicators for the remodeling market

Leading Indicator of Remodelling Activity (US\$ billions)

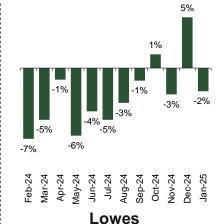


Source: Joint Center For Housing Studies of Harvard University; Home Improvement and Repair Activity – trailing 12 months; the Leading Indicator of Remodelling Activity (LIRA) provides a short-term outlook of U.S. national home improvement and repair spending to owner-occupied homes

Home Centres - Same Store Sales Growth





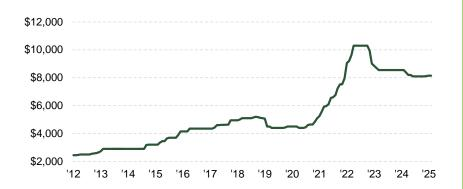


Western Red Cedar ("WRC") - Illustrative Price Trends



WRC High Value Clears

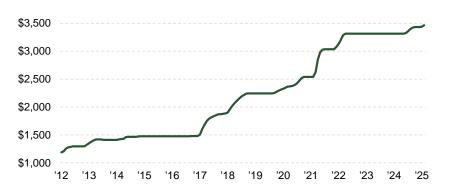
(C\$ per mfbm)



Source: Random Lengths: Green WRC #2 Clear & Btr 4x6W RL, c.i.f. dest. N Euro

WRC Timbers

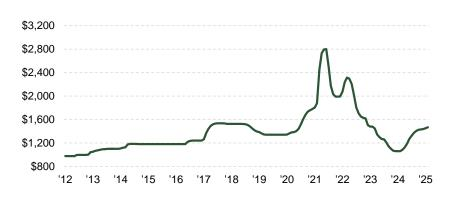
(US\$ per mfbm)



Source: Random Lengths: Green WRC #2 & Btr AG 6x6 RL, net f.o.b. Mill

WRC Decking

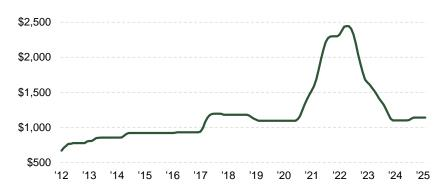
(US\$ per mfbm)



Source: Random Lengths: Green WRC Deck Knotty 2x6 RL S4S, net f.o.b. Mill

WRC Boards and Trim

(US\$ per mfbm)



Source: Random Lengths: Coast Green WRC Std&Btr NH 3/4x4 RL S1S2E H&M, net f.o.b. Mill

North America Statistics: Supply / Demand

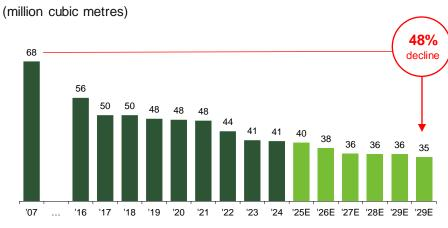


North American Housing Starts



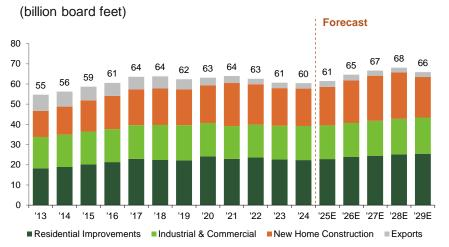
Source: Forest Economic Advisors (February 2025)

B.C. Interior Allowable Annual Cut



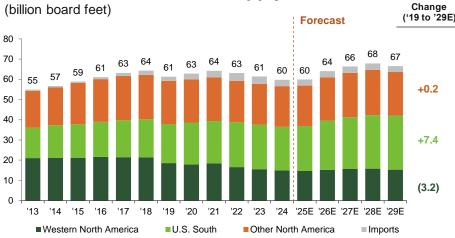
Source: Forest Economic Advisors (February 2025)

North American Lumber Demand



Source: Forest Economic Advisors (February 2025)

North American Lumber Supply

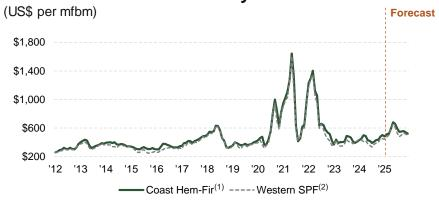


Source: Forest Economic Advisors (February 2025)

North American Statistics: Lumber Prices



North American Commodity Lumber Prices



Source: Random Lengths; Forest Economic Advisors

- (1) Coast KD Hem-Fir #2 & Btr 2x4, net f.o.b. mill
- (2) KD W S-P-F #2&Btr 2x4 random mill prices

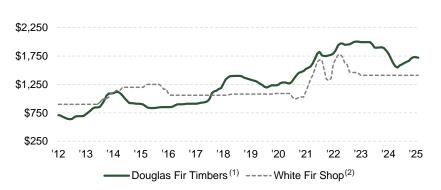
Hem-Fir, Coast Commodity Lumber Price (US\$ per mfbm)



Source: Forest Economic Advisors (February 2025); KD #2 & Btr 2x4, net f.o.b. mill

Other North American Lumber Prices

(US\$ per mfbm)



Source: Random Lengths

- (1) Green Douglas Fir (Portland) #1&Btr 100% FOHC 6x6 Rough
- (2) KD White Fir Shop Moulding&Btr C&Btr 5/4 S2S

Douglas Fir, Commodity Lumber Price (US\$ per mfbm)



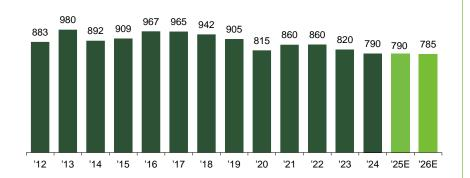
Source: Forest Economic Advisors (February 2025); KD #2 & Btr 2x4, net f.o.b. mill

Japan Statistics



Japan Housing Starts

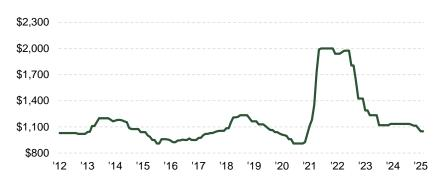
(000s)



Source: Japan Ministry of Land, Infrastructure, Transport and Tourism; Bloomberg

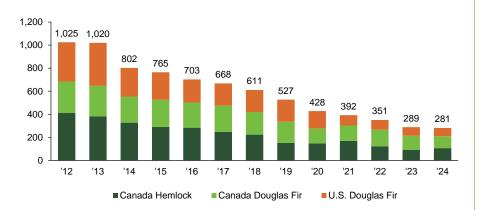
Douglas Fir Lumber Prices to Japan

(US\$ per mfbm)



Source: Random Lengths: Green Douglas Fir Baby Squares Merch 4-1/8x4-1/8 RL S4S, c.&f. dest. Japan

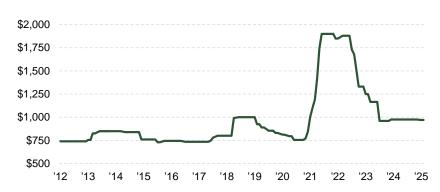
Lumber Imports from North America (000 m³)



Source: Japan Lumber Importers' Association

Hemlock Lumber Prices to Japan

(US\$ per mfbm)



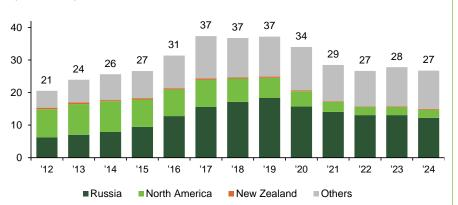
Source: Random Lengths: Green Hem Baby Squares Merch 4-1/8x4-1/8 13' S4S, c.&f. dest. Japan

China Log And Lumber Statistics



China Lumber Imports

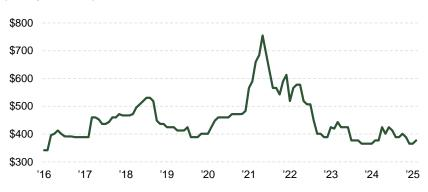
(million m³)



Source: Forest Economic Advisors (January 2025)

China Commodity Lumber Price

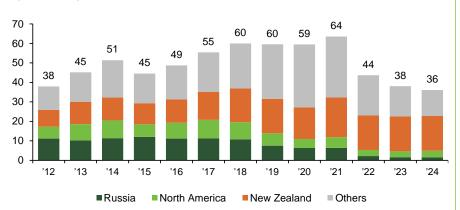
(US\$ per mfbm)



Source: Forest Economic Advisors – China Bulletin; Hemlock Lumber 2x4 (40x90) Metric RG Utility, c.i.f. destination Shanghai

China Log Imports

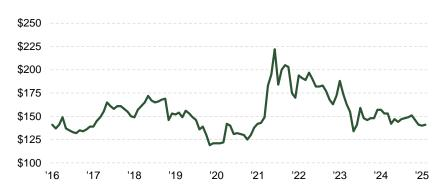
(million m³)



Source: Forest Economic Advisors (January 2025)

China Export Log Price From North America

(US\$ per m3)



Source: Forest Economic Advisors – China Bulletin; Hemlock, <30 cm diameter, 8 - 12 meters, cif. delivered Lanshan, Rizhao port, including VAT and fees

Appendix 3:

Other Supplemental Materials



Environmental Stewardship





Sustainability

- 100% of our managed tenures are third party certified
- Manage and harvest the entire forest profile over generations
- Only forestry company on the B.C. Coast to operate a seed orchard and tree nursery

- Reforest every hectare we harvest
- Planted 6.3 million seedlings, more than 3 for every tree harvested in 2022
- Limit wood waste in our operations; utilize 100% of logs at our mills









Climate Change

- Forests play a key role in the global carbon balance and sequestering carbon
- Implement energy reduction / efficiency initiatives in our sawmills
- Consider climate change in our forest planning
- Manage fertilization to improve soil nutrients, which increases carbon sequestration in coastal forests



- Maintain biodiversity and other environmental values to support forest health
- Standards in place that protect both species and habitat
- First forestry company in British Columbia to issue a policy on "Big Trees"
- Manage for water quality and quantity, community watersheds and streams / riparian areas



Social Responsibility





- Our goal is a zero-incident workplace
- Annual safety training for all employees and contractors
- ISNetworld certification process for contractors
- Comprehensive hands-on, jobspecific training

- Independent audits and inspections
- Environmental, Health and Safety Board committee
- Comprehensive Health and Safety Management System





- Provide equal opportunity and promote diversity at all levels
- Total rewards approach to compensation to attract, retain and motivate employees
- Support freedom of association and collective bargaining
- Invest in our people through annual training and education

- Women represent 22% of our executive officers
- 22% of executive officers self identify as being from a visible minority
- Indigenous employment is an important component for the diversity of our workforce





First Nations & Community

- Committed to advancing mutually beneficial relationships and reconciliation with First Nations
- Positive working relationships with First Nations through 40+ active agreements, 6 active integrated resource management plans, and 5 joint venture and limited partnerships
- Engage with a broad range of stakeholders
- Stakeholders have provided feedback to our ESG progress and reporting
- Focus on supporting initiatives that promote culture, recreation, education and sustainability



Corporate Governance





Best Practices

- Independent Board Chair
- Annual director assessments
- Annual say-on-pay voting
- Majority voting for director election

- Whistleblower hotline
- Comprehensive and transparent disclosure
- Extensive shareholder engagement
- Diversity and inclusion policy



Board Composition

- 85.7% of directors are independent
- 50% of committees chaired by women
- Average director tenure of 3.4 years
- Average director age of 63 years

- History of 100% director attendance
- Equity ownership requirements for directors
- Diversity a consideration in director selection



Executive Compensation

- Competitive pay to attract and retain talent
- Target compensation at levels near the median of our peer group
- 67% of CEO's target compensation is performance based
- Annual goal setting aligned with long-term strategy, ESG and shareholder value

- Clawback and hedging policies
- Performance based awards linked to various shareholder value metrics
- Minimum equity ownership requirements for NEOs and other executive officers

Reconciliation With First Nations: Formation of La-kwa sa muqw Forestry Limited Partnership



- Established the La-kwa sa muqw Forestry Limited Partnership ("LFLP"), comprised of certain assets and liabilities of Western's former Mid Island Forest Operation, including Block 2 of Tree Farm Licence (TFL) 39
 - LFLP will manage approximately 157,000 hectares of forest land with an AAC of 904,540 m³
- The Tlowitsis, We Wai Kai, Wei Wai Kum and K'ómoks First Nations acquired an aggregate 34% interest in LFLP from Western for \$35.9 million
- Transaction closed in Q1/24, upon which TFL 64 was created through the subdivision of Block 2 from TFL 39 and transferred to LFLP
- Includes long-term fibre supply agreement between LFLP and Western which will support Western's manufacturing operations
- Please see <u>Announcement News Release</u> and <u>Closing News</u>
 Release for further details



"From our perspective, this is the path forward of how our industry needs to operate here in British Columbia"

- Steven Hofer, President & CEO

"It's a landmark agreement... increasing the role of First Nations as stewards of their territories and driving stronger communities and greater economic development"

- David Eby, Premier of BC















Analyst Coverage



Analyst & Firm

Contact Information

Daryl Swetlishoff Raymond James

604-659-8246

daryl.swetlishoff@raymondjames.ca

Matthew McKellar RBC

403-476-9042

matthew.mckellar@rbccm.com

Ben Isaacson

Scotiabank

437-996-8535

ben.isaacson@scotiabank.com

Sean Steuart TD

416-308-3399


sean.steuart@tdsecurities.com





Investor Relations Contacts





Glen Nontell

Chief Financial Officer

604-648-4630

Alan Hogarth

Associate, Corporate Development

604-648-4517

□ ahogarth@westernforest.com

These materials have been prepared by Management of the Company. No regulatory authority has approved or disapproved of the contents of these materials. These materials do not constitute an offer to sell or the solicitation of an offer to buy any securities of the Company and shall not constitute an offer, solicitation or sale of the Company's securities in any jurisdiction in which such offer, solicitation or sale would be unlawful. Securities of the Company may not be offered or sold in the United States absent their prior registration or qualification or an applicable exemption from the applicable registration or qualification requirements.